# Burst Powercore gen3, IntelliHue

Date:	
Туре:	
Firm Name:	
Project:	

80° Spread Lens, Black Housing, Architectural

# Exterior architectural and landscape spotlight with intelligent white and color light

Burst Powercore gen3, IntelliHue produces high-quality white, pastel, and saturated color light, in the same precisely controllable luminaire for outdoor wall washing and spot lighting applications. IntelliHue technology delivers exceptional CRI and the ability to choose any CCT between 2000 K and 10000 K.



- Expands customization with a wide range of new accessory options. In addition to the native 6° lens, six different spread lenses can customize the luminaire to produce 10°, 20°, 40°, 60°, 80°, and 10° x 40° (asymmetric) beam angles. Three housing color choices (black, gray, and white)—plus the option to add a louver, full glare shield, and half glare shield—create new aesthetic possibilities for designers and architects.
- Color-changing and high-quality white light from the same luminaire —IntelliHue is an advanced approach to color mixing that enables high-quality intelligent color and white light from a single luminaire. Multiple channels of LED light sources combine to produce a full spectrum of precisely controllable light, including millions of saturated colors, pastels, and uniform white light with CRI of greater than 79.5 in the 2700 K to 4000 K range.
- Improves color consistency between all LED luminaires in a family with Chromasync technology. During the manufacturing process a calibrated light measurement device creates an algorithm to define a common color gamut for an entire family of LED luminaires. When Chromasync is enabled, color consistency between luminaires is achieved without having to manually adjust color points on each luminaire.

- $\cdot$  Complies with ASTM B117 corrosion resistance standard for > 1,500 hours and ANSI C136.31-2010 standard with a 3G vibration rating.
- Features an innovative, redesigned optical system that improves the quality of light from each LED, enhancing the color uniformity and color mixing capabilities of each Burst Powercore IntelliHue luminaire.
- Improves durability with new flat lens that prevents water from pooling into the luminaire, keeping the LEDs protected and secure over the course of a luminaire's lifetime.
- Integrates patented Powercore technology that controls power output to luminaires directly from line voltage – rapidly, efficiently, and accurately.
  The Color Kinetics Data Enabler Pro merges line voltage with control data and delivers them to luminaires over a single standard cable, dramatically simplifying installation and lowering total system cost.
- · Universal power input range of 100 to 277 VAC.
- Works seamlessly with the complete Color Kinetics line of controllers, including ColorDial Pro, iPlayer 3, and Light System Manager as well as third-party controllers.

For detailed product information, please refer to the Burst Product Guide at www.colorkinetics.com/global/products/intellihue/burst-powercoregen3-intellihue/



# Specifications

Due to continuous improvements and innovations, specifications may change without notice.

# **Output**

Beam Angle	80°
Lumens All Channels Full On <sup>†</sup>	1,555
Efficacy (lm/W) All Channels Full On	49.3
LED Channels	Red/Green/Blue/Mint White

## **Electrical**

Input Voltage	100 to 277 VAC, auto-ranging, 50/60 Hz
Power Consumption	31.3
(Maximum at full output, steady state)	
Power Factor	> 0.9 @ 100 to 240 VAC
	> 0.85 @ 277 VAC
Surge Limits ¶	1 kV maximum differential (L to N)
	2 kV maximum common (L to Gnd or N to Gnd)

For additional Surge Protection Requirements for LED Lighting Systems, please refer to www.colorkinetics.com/KB/surge-protection.

# Control

Interface	Data Enabler Pro (DMX or Ethernet)
Control Channels	4 channels per luminaire
For additional Control Channel information,	olease refer to
https://colorkinetics.helpdocs.io/article/fv5rk	pvclq.

## **Control System**

Color Kinetics full range of controllers, including Light System Manager, iPlayer 3, Antumbra iColor Keypad, and ColorDial Pro, or third-party controllers Remote Monitoring & Management Works with Interact Landmark

# **Lumen Maintenance**

Amhient

	AITIDIETIL		
Threshold§	Temperature	Reported ¶¶	Calculated ¶¶
L 90	25 °C	>39,715	>39,715
	50 °C	>39,715	>39,715
L 80	25 °C	>60,000	>98,607
	50 °C	>60,000	>98,607
L 70	25 °C	>60,000	>100,000
	50 °C	>60,000	>100,000
L 50	25 °C	-	>100,000
	50 °C	-	>100,000

# **Physical**

Dimensions	287 x 210 x 186 mm (11.3 x 8.3 x 7.3 in)
(Height x Width x Depth)	
Weight	5.5 kg (12.1 lb)
Effective Projected Area (EPA)	0.026 m² (0.28 ft²)
	(Luminaire plus Full Glare Shield)
Housing Material	Die-cast aluminium, black powder-coated finish
Lens	Clear tempered glass
Luminaire Connections	1.8 m (6 ft) combined power data whip

## **Temperature Ranges**

-40 to 50 °C (-40 to 122 °F) Operating -20 to 50 °C (-4 to 122 °F) Startup -40 to 80 °C (-40 to 176 °F) Storage

## Vibration Resistance

Complies with ANSI C136.31, 3G Mechanical Impact

#### **Corrosion Resistance**

Complies with ASTM B117 standard for > 1,500 hours 0 to 95%, non-condensing

IK08

## Thermal Protection enabled

For additional Thermal Protection information, please refer to https://colorkinetics.helpdocs.io/article/sh301ducix

### **Luminaire Run Lengths**

To calculate luminaire run lengths and total power consumption for your specific installation, download the Configuration Calculator from www.colorkinetics.com/support/install\_tool/

# **Certification and Safety**

Appropation	UL/CUL, FCC Class A, CE, PSE, RCM
Environment	Dry/Damp/Wet Location, IP66
For additional Energy Efficiency Class Informatio	n, please refer to
https://colorkinetics.helpdocs.io/article/cviis2p86	qq.





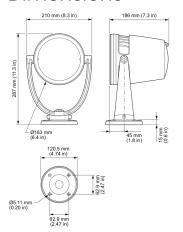
<sup>†</sup> Lumen measurement complies with IES LM-79-08 testing procedures.

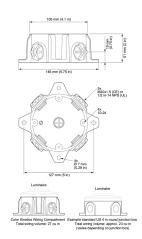
<sup>§</sup> L50 = 50% lumen maintenance (when light output drops below 50% of initial output). All values are given at B10, or the median value where 90% of the LED population is better than the reported or calculated lumen maintenance measurement.

<sup>¶</sup> Minimum surge limits per IEC 61547, tested in accordance with IEC 61000-4-5.

<sup>¶¶</sup> Lumen maintenance figures are based on lifetime prediction graphs supplied by LED source manufacturers. Whenever possible, figures use measurements that comply with IES LM-80-08 testing procedures. In accordance with TM-21-11, Reported values represent the interpolated value based on six times the LM-80-08 total test duration (in hours). Calculated values represent time durations that exceed six times the total test duration.

# **Dimensions**





# Photometrics 80° spread lens

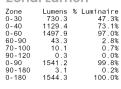
Photometric data is based on test results from an independent NIST traceable testing lab. IES data is available at www.colorkinetics.com/global/support/ies.

Beam Angle	80°
LEDs	All channels full on
Lumens All Channels Full On	1,555.0
Efficacy (lm/W) All Channels Full On	49.3



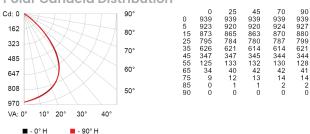
# Illuminance at Distance Zonal Lumen





For lux multiply fc by 10.7

# Polar Candela Distribution



# Coefficents of Utilization - Zonal Cavity Method

										Еπ	ect.	ıve	Floor	Ca	vity	Refle	ecta	nce:	20%
RC	0 %:			80				70			50			30			10		0
RW	%:	70	50	30	0	70	50	30	0	50	30	20	50	30	20	50	30	20	0
	RCR:																		
	0	1.19	1.19	1.19	1.19	1.16	1.16	1.16	1.00	1.11	1.11	1.11	1.06	1.06	1.06	1.02	1.02	1.02	1.00
	1	1.12	1.09	1.06	1.03	1.10	1.07	1.04	0.91	1.03	1.00	0.98	0.99	0.97	0.95	0.95	0.94	0.93	0.91
	2		0.99							0.94								0.83	0.81
	3	0.98	0.90	0.84	0.79	0.96	0.89	0.83	0.74	0.86	0.81	0.77	0.84	0.80	0.76	0.81	0.78	0.75	0.73
	4		0.83							0.79								0.68	0.66
	5	0.86	0.76	0.69	0.63	0.84	0.75	0.68	0.61	0.73	0.67	0.62						0.61	0.59
	6		0.70							0.67								0.56	0.54
	7		0.64							0.62								0.51	0.49
	8		0.59							0.57								0.46	0.45
	9		0.55							0.53								0.43	0.41
	10	0.63	0.51	0.44	0.40	0.62	0.51	0.44	0.39	0.50	0.44	0.40	0.49	0.43	0.40	0.48	0.43	0.39	0.38

# Luminaire and Accessories

Use Item Number when ordering in North America

Luminaire	Item Number	Item 12NC
Burst Powercore gen3, IntelliHue, Black Housing, Architectural	423-000029-24	912400137731
uminaire only. Values in this specification sheet represent both the luminaire and spread lens		
combined. Spread lens available below in Associated Part.		
Associated Part		
80° Spread Lens	120-000189-15	912400133445
Trim Ring or Glare Shield required for mounting. Must be ordered separately.		
Accessories		
Trim Ring gen2, Black	120-000189-21	912400135450
Half Glare Shield gen2, Black	120-000189-25	912400135454
Full Glare Shield gen2, Black	120-000189-29	912400135458
Louver	120-000189-17	912400133447
Mounting Arm, Short, Gray	120-000206-00	912400136642
Mounting Arm, Medium, Gray	120-000206-01	912400136643
Mounting Arm, Long, Gray	120-000206-02	912400136644
Niring Compartment, 4 in diameter, Black, CE (cover not included)	106-000011-40	910503703275
Wiring Compartment, 4 in diameter, Black, UL (cover not included)	106-000011-30	910503704147
Power Supplies		
Data Enabler Pro, 3/4 in / 1/2 in NPT (U.S. trade size conduit)	106-000004-00	910503701210
Data Enabler Pro, PG21/PG13 (metric size conduit)	106-000004-01	910503701211

